## Natural Cork Stopper carbon footprint

Amorim & Irmãos, SA

December 2019



## Disclaimer

EY carbon footprint analysis follows a life-cycle approach based on ISO Standard 14040 and on Amorim & Irmãos, SA data and business assumptions. These results are not third-party verified.



## Agenda

 $\frac{1}{\cdot}$  About the study

2. Carbon footprint

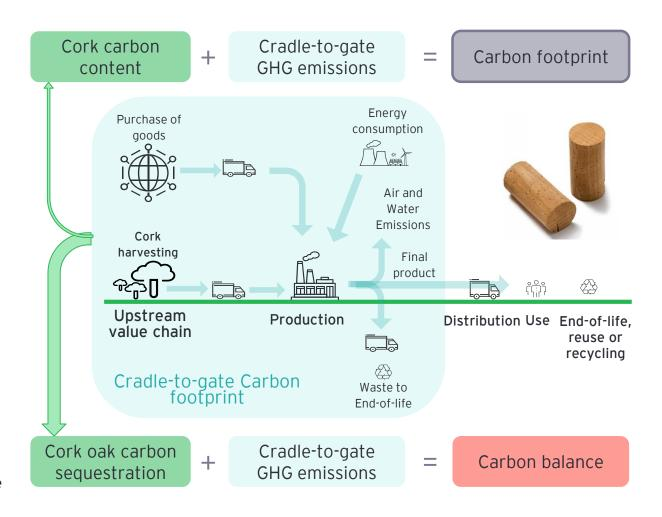
Cradle-to-gate

+

Expedition to UK

3. Carbon balance

Scenario analysis with carbon sequestration at the forest stage



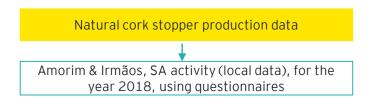


## About the study



## About the study

- The main purpose is to quantify the potential environmental impacts of the Natural cork stopper produced by Amorim & Irmãos, SA (average dimensions 45mm x 24 mm; average weight: 3,8g; average composition: 99,7% cork, 0,3% customization products) produced by Amorim Cork, through a life cycle approach.
- ▶ Guidelines: The study was based on ISO 14040/44 series of standards, complemented with the guidelines from the International Reference Life Cycle Data System (ILCD) Handbook General guide for Life Cycle Assessment Detailed guidance
- ▶ Approach: cradle-to-gate (from raw material extraction to the finished product at the factory gate)
- Functional unit: 1000 stoppers
- ▶ Modelling software and database : SimaPro 9 with ecoinvent 3.5 database
- ▶ **Method**: Midpoint characterization factors recommended by the International Reference Life Cycle Data System (ILCD).
- Data collection procedure



General data (raw materials production, energy, transport and waste management

Ecoinvent 3.5. database, compiled in 2018

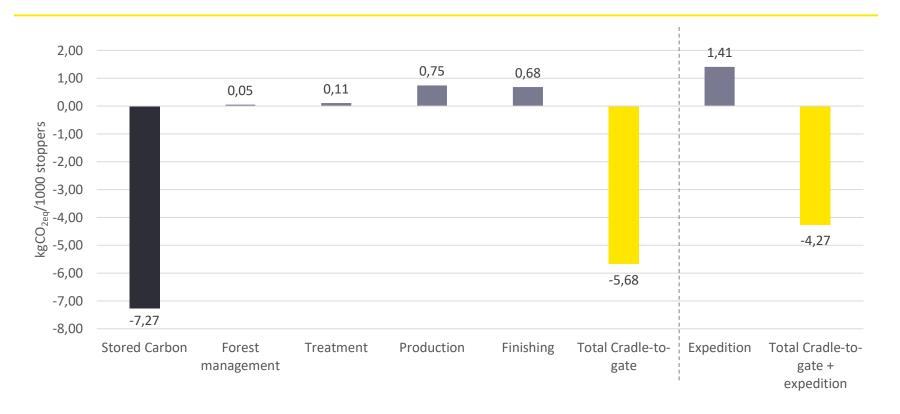
- Carbon stored in the final product is included
- Additional scenario analysis of the potential carbon sequestration at the forest stage



# Carbon footprint



## Carbon footprint: results

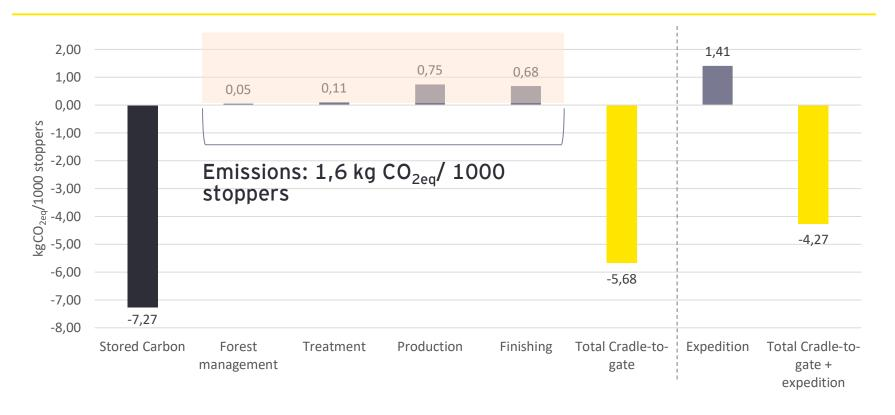


## Natural cork stopper carbon footprint:

- Cradle to gate: -5,7 kg CO<sub>2eq</sub> /1000 stoppers
- $\rightarrow$  Cradle to gate with expedition to UK: -4,3 kg  $CO_{2eq}/1000$  stoppers



## Carbon footprint: results



## 47% emissions associated with processes occurring in the natural cork stopper production stage

- Higher energy consumption (indirect impacts of electricity production)
- Raw materials transport







## Carbon balance



## Carbon balance: results

Scenario analysis with carbon sequestration in the cork oak montado

For the average stopper when in the cork oak\* montado:

considering carbon sequestration scenario analysis based on well-managed cork oak <u>montado</u>

There is a **forest storage up to**:

## - 311

kg CO<sub>2</sub>/1000 stoppers

Therefore, the carbon balance reaches up to


## -309

kg CO<sub>2</sub>/1000 stoppers

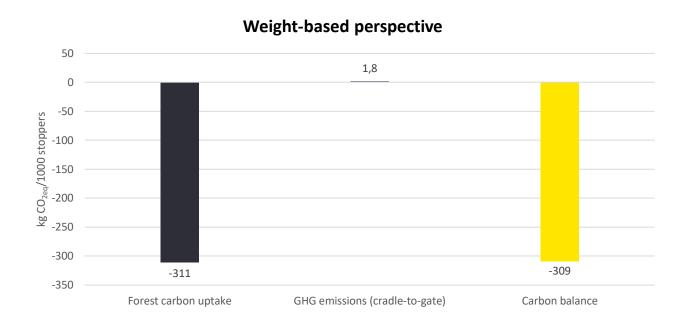
## - 73 t CO<sub>2</sub>/t cork

Maximum ecosystem CO<sub>2</sub> uptake registered (14,7 tCO<sub>2</sub>/ha) (Costa-e-Silva et al., 2015).

The PEFCR for the wine sector states that carbon stored at cork oak trees shall be included in the analysis as additional environmental information, if carbon storage goes beyond 100 years, which is the case for cork.



## Carbon balance: maximum weight stopper



Carbon balance reaches up to:

 $-309 \text{ kg CO}_{2eq}/1000 \text{ stoppers}$ 

considering maximum ecosystem CO2 uptake registered in a well managed cork oak montado -73 t CO<sub>2</sub>/t cork



## EY | Assurance | Tax | Transactions | Advisory

### About EY

EY is a global leader in assurance, tax, transaction and advisory services. The insights and quality services we deliver help build trust and confidence in the capital markets and in economies the world over. We develop outstanding leaders who team to deliver on our promises to all of our stakeholders. In so doing, we play a critical role in building a better working world for our people, for our clients and for our communities.

EY refers to the global organization, and may refer to one or more, of the member firms of Ernst & Young Global Limited, each of which is a separate legal entity. Ernst & Young Global Limited, a UK company limited by guarantee, does not provide services to clients. For more information about our organization, please visit ey.com.

About EY's Climate Change and Sustainability Services

Governments and organizations around the world are increasingly focusing on the environmental, social and economic impacts of climate change and the drive for sustainability.

Your business may face new regulatory requirements and rising stakeholder concerns. There may be opportunities for cost reduction and revenue generation. Embedding a sustainable approach into core business activities could be a complex

transformation to create long-term shareholder value.

The industry and countries in which you operate as well as your extended business relationships introduce specific challenges, responsibilities and opportunities.

Our global, multidisciplinary team combines our experience in assurance, tax, transactions and advisory services with climate change and sustainability knowledge and experience in your industry. You'll receive tailored service supported by global methodologies to address issues relating to your specific needs. Wherever you are in the world, EY can provide the right

professionals to support you in reaching your sustainability goals.

https://www.ey.com/sustainability

© 2020 Ernst & Young, Audit & Associados - SROC, SA All Rights Reserved.

